





## 1. Description:

HDMI-DM-BO-V1A is a simple HDMI Type D Male socket breakout board. It brings all 19 pins of a HDMI D Male socket to screw terminal blocks or headers for easy testing, prototyping and breadboard connection. For breadboard connections, user can use the two 10pin headers on both sides of the breakout board to connect to the front end of the breadboard for a steady connection.



## 2. Features:

- All 20 pins (including shield) of a HDMI Type D Male Socket brought out to headers or screw terminal blocks
- Securely stay on the PCB with Through Hole type HDMI connector
- Various connecting method chosen by users.
- 2 mounting holes with 2mm diameter hole size
- 0.8"(20.32mm) X 1.11"( 28.1mm) board dimensions



*Figure 1: Parts inside the kit* (Note: the module is not assembled, user can decide which connector to use on the module.)

## 3. Parts:

- 1) 1pc X HDMI-DM-BO-V1A PCB
- 2) *1pc* X HDMI Type D Male Socket
- 3) 2pc X 10pin 0.1"(2.54mm) spacing terminal block
- 4) 1pc X 20pin 0.1"(2.54mm) header




Figure 2: Example of connecting the HDMI-DM-BO-V1A on a breadboard








Figure 3: HDMI-DM-BO-V1A various connections



Figure 4: Solid Mounting on prototype PCB

## **Related products from eLabGuy:**



HDMI-DF-BO-V1A